MONTHLY INVESTMENT BRIEF





Global CIOODDO BHF AM



We maintain our constructive view on risky assets. The recent decline in long rates is giving risk premia some breathing space. We are taking a long equity, short duration stance



All you need is pricing power

Last month we were wondering about companies' ability to maintain their margins in the face of rising input costs. The answer is crystal clear, we are witnessing a spectacular earnings season.

In Europe, 60% of companies have released their figures. EPS data disclosed so far came in 10% above consensus estimates. The consensus now expects EPS to rise by 60% (yes, you read that correctly) year-on-year in 2021 (+15% from 2019 levels).

This is even more impressive in the US.

Across all sectors, the impact of rising raw material costs was limited. Indeed, most of them were able to increase prices to cope with rising costs. But the negative effect could be more significant in the coming months in key sectors such as automotive, capital goods, food and consumer staples. Only two sectors appear to be benefiting fully from supply chain bottlenecks: semiconductors and transport, with high demand and limited capacity pushing up prices.

COVID has caused a lot of disruption, particularly in sectors such as automotive, where demand collapsed in 2020 but then rebounded strongly in 2021. This combined shock to both supply and demand has generated capacity adjustment problems, in addition to a more structural trend of adapting and securing supply chains. Thus, de-globalisation is a major trend and some countries, such as the United States, are trying to relocate their production.

There are two main reasons for this:

- The desire to be less dependent on China as a trading partner, initiated by Mr Trump, and also pursued by the new US administration as well as by other countries.
- Decarbonization. Consumers (especially younger ones) are much more sensitive to ESG issues -mostly environmental- and are pushing for manufacturers to reduce their transport costs in order to reduce their carbon footprint.

NOVEMBER 2021

Rising raw material costs have recently been followed by across-the-board price increases that are passed on to consumers. However, manufacturers are also looking at ways to refocus their production, towards those products for which end demand is least price sensitive, thereby offsetting lower volumes with higher margins (reducing their carbon footprint in the process). For example, some car manufacturers appear to be restricting the production of low-margin cars, allowing them to use the chips in high-end cars with higher margins and thereby optimizing their product mix.

In addition, European manufacturers are sourcing more materials and production from North Africa and other emerging markets and moving away from China to reduce transport costs.

All in all, we maintain our constructive view on risky assets. The recent decline in long rates is giving risk premia some breathing space. We are taking a long equity, short duration stance. However, we are cautious of certain valuations that are already too stretched in view of the still buoyant macroeconomic cycle. We favour cyclical stocks, following a slight decrease in response to the fall in interest rates. As for emerging markets, valuations are looking more attractive but the long-awaited signal of a Chinese recovery is yet to materialise. So some patience is required here. We are adding convexity to portfolios by buying volatility in bonds, equities and currencies. The current performance permits to give up a little bit of premium in order to preserve what has been achieved, as the recent trajectory has been, in our opinion, a little too straight, so some slight consolidation might be in the cards over the next few months... time to catch our breath.

With less support from central banks, we are entering a new, probably more volatile era, where alpha will rise to its former glory. A more responsive and tactical positioning is therefore recommended.





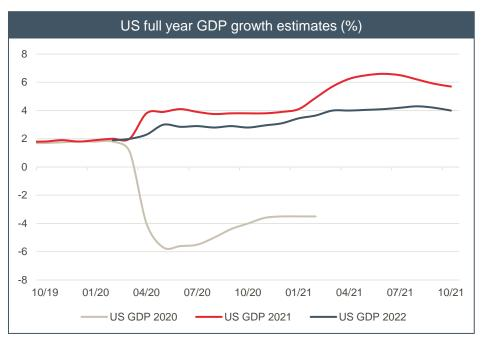
01

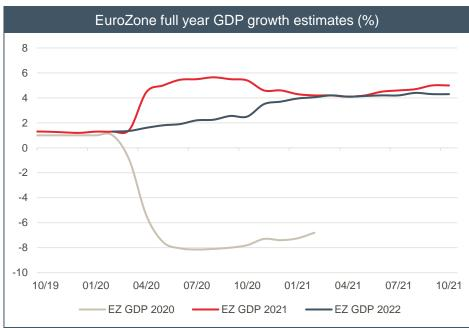
MACROECONOMIC OUTLOOK

Growth outlook



Consensus forecasts for 2022 remain relatively stable



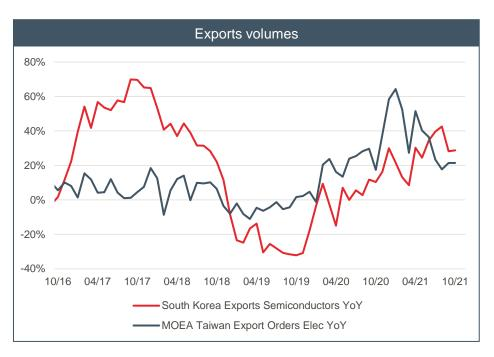


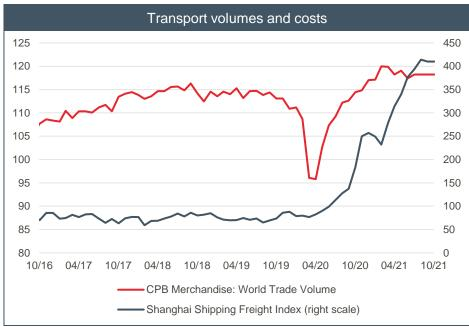
- Near-term expectations have been successively downgraded.
- But longer-term, forecasters expect pent-up demand in 2022 to make up for lost output in Q3 and Q4 2021.

Global trade



Trade volume still massively hampered by supply bottlenecks



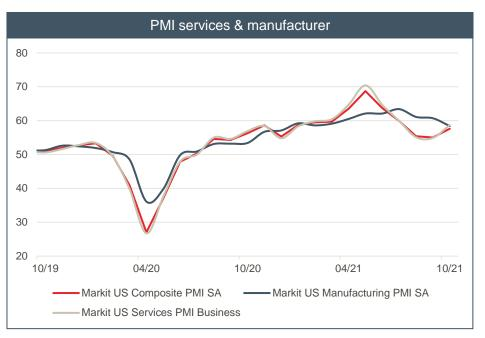


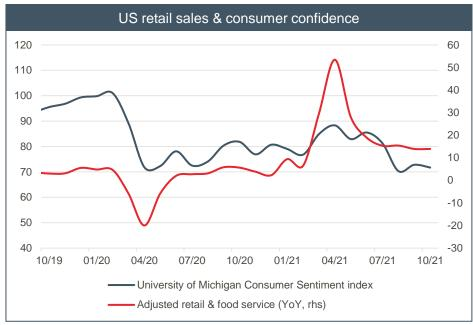
Shipping freight indices show some silver linings as upward price pressure has significantly reversed during October.

USA



Many crosscurrents



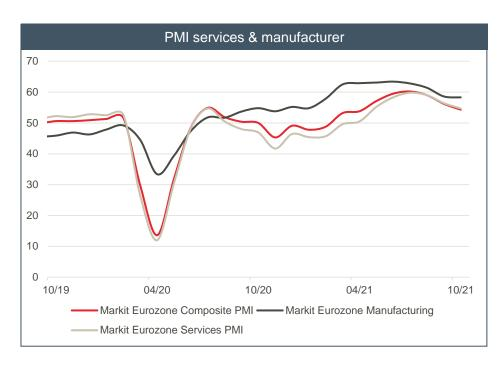


- Q3 GDP came in below expectations at 2% QoQ ar., but consumption was more upbeat.
- ISM relatively resilient to supply bottlenecks, but new orders with a negative surprise and prices paid up again.
- Moreover, record high supplier delivery times component does not signal any ease in supply shortages.
- Consumption should remain healthy thanks to receding covid infections and extremely high excessive savings for private households
- Q4 GDP is likely to see a rebound from the weak Q3 reading.

Europe



Speed bump ahead



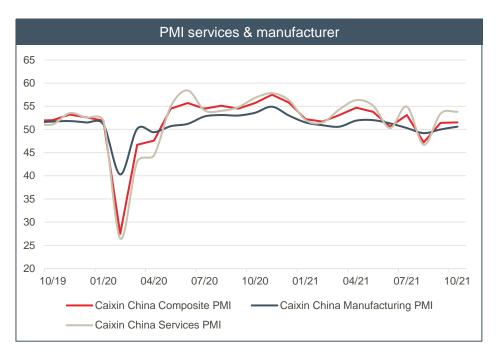


- While in the US covid is receding, the Eurozone is seeing possible slight reductions in mobility due to the building 4th wave in infections.
- Supply shortages are more persistent than thought and add to downside risks for Q4.
- Germany is being hit hardest, because the industrial sector is much more dominant than in the rest of the Eurozone.

China



Deleveraging continues



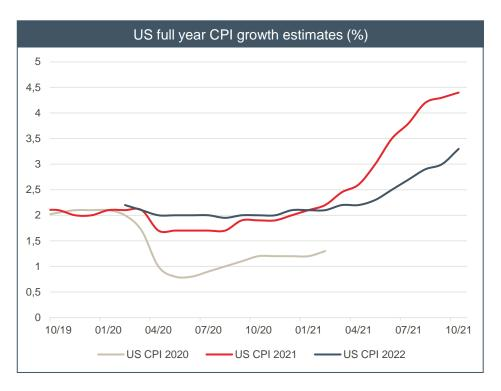


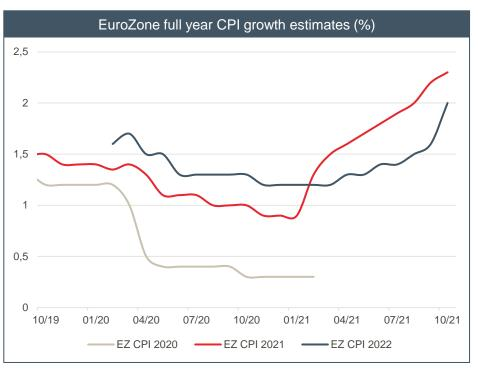
- · Slightly diverging signals from October Chinese PMI.
- While the official composite figure slowed further to 50,8, the Caixin number edged marginally up to 51,5.
- · Deflating the real estate bubble, while keeping growth dynamics intact will remain to be a delicate balancing act.
- Accommodative policy measures are likely if growth decelerates too much, but they will be relatively small in size.

Inflation expectations



Still anchored?



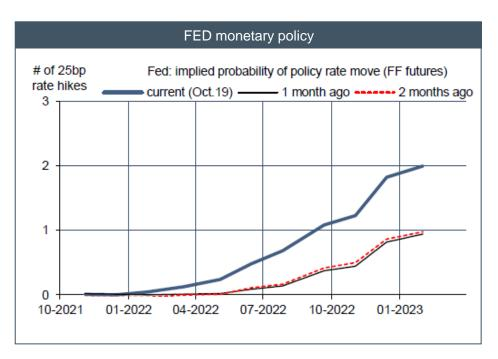


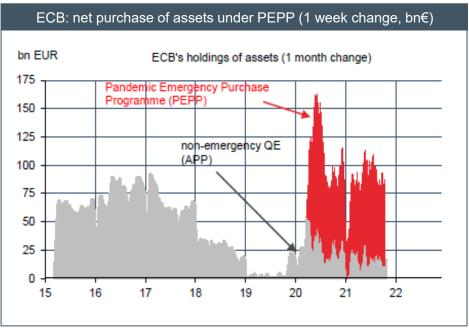
- Break-even rates for inflation linker declined markedly in early November, reflecting heightened expectations for earlier and more rate hikes.
- Household surveys signal high inflation expectations short-term, but still around historical norms in the longer tenors.

FED & ECB policies



Central Banks getting serious



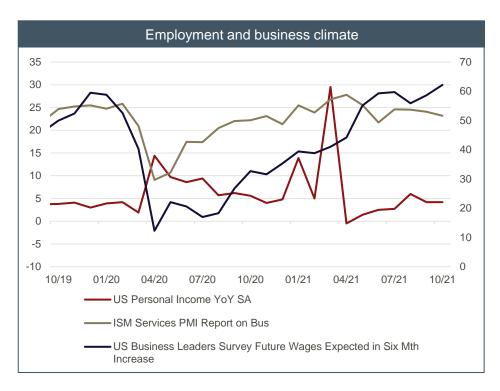


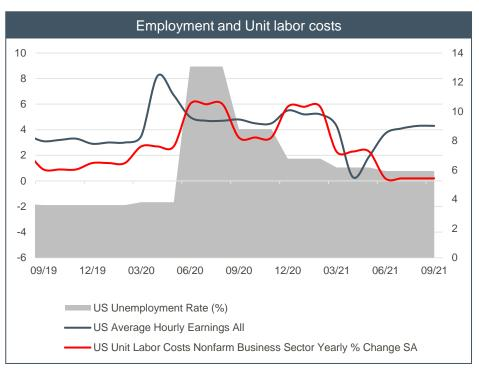
- · Markets have brought forward rate hikes for the Fed and ECB in the wake of early movers like the BoC, Norges Bank, RBA or most likely the BoE.
- Those hike expectations were a bit overdone at the end of October and have since receded, given more dovish statements from the Fed and the Bank of England.
- The Fed tried to struck a more balanced approach at its meeting, as it still relies on the transient nature of the inflation spike, while acknowledging also structural forces.
- Fed tapering to end mid 2022, followed probably by two rate hikes until the end of 2022.
- ECB left the hard part for the December meeting, but we expect it to announce a further reduction in PEPP and increase of APP after PEPP stops in March and moreover, to again push back rate hike expectations for 2022.

US job market

5

The Fed's big gamble



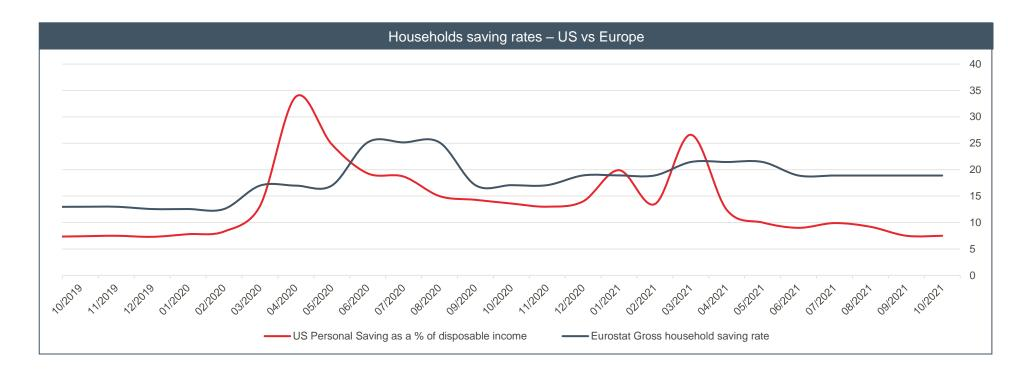


- Improvement in job creation is so far underwhelming, despite record high job openings and quit rates.
- Participation rate should increase over coming months, but fall short of the pre-covid level.
- That could lead to higher wages across the board and would question the transitory inflation narrative of the Fed, unless productivity gains increased markedly.

Savings



A lot to spend



- US households have accumulated 2.2 tr since the start of the pandemic thanks to fiscal transfers.
- In the Eurozone the savings rate hovers around a stunning 18%.
- Those healthy household balances should support demand for quite some time.



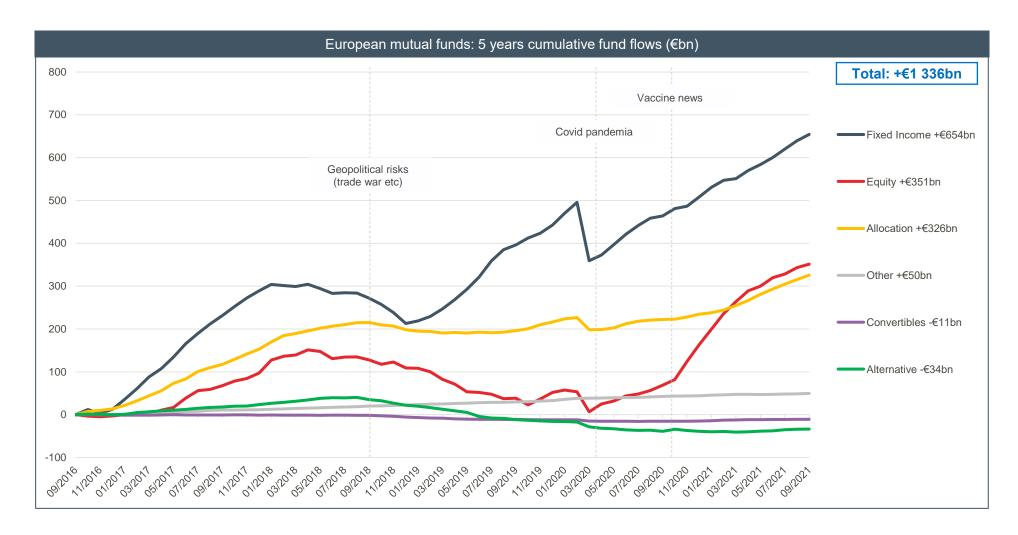


02 MARKET ANALYSIS

European mutual fund flows - 5 years trend



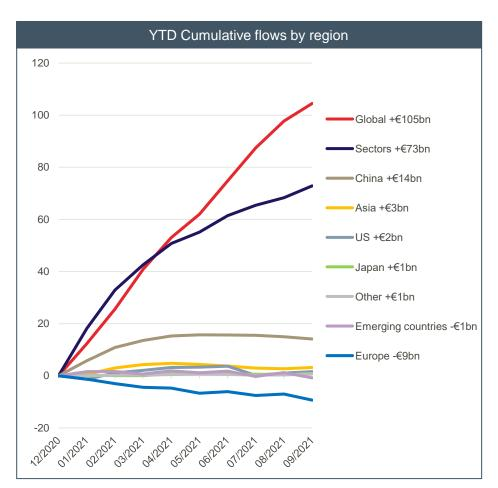
Equity inflows remain strong

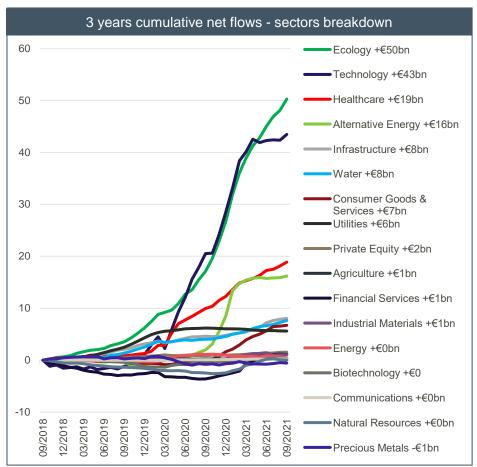


European mutual fund flows – equity flows



Europe and Emerging Markets have decoupled from the inflow surge

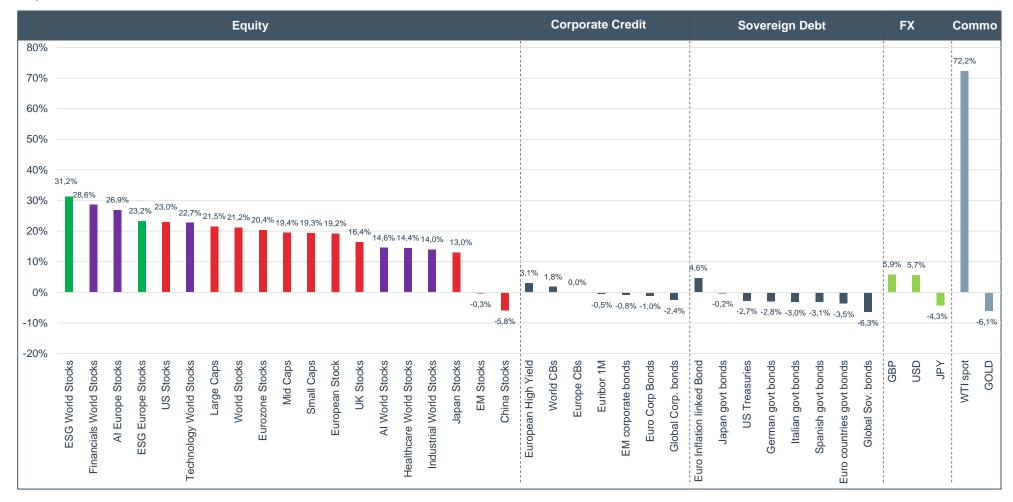




Year-to-date performances of asset classes



Equities take it all



Sectors/thematics ESG indices

Past performances are not a reliable indicator of future performances and are not constant over time.

Sources: Bloomberg and BoA ML as of 10/31/2021; performances expressed in local currencies

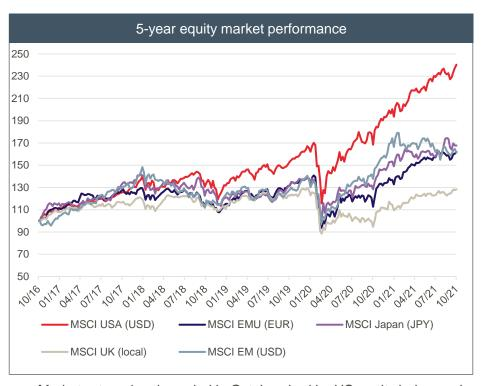


EQUITIES

Equities



Equities keep on delivering...





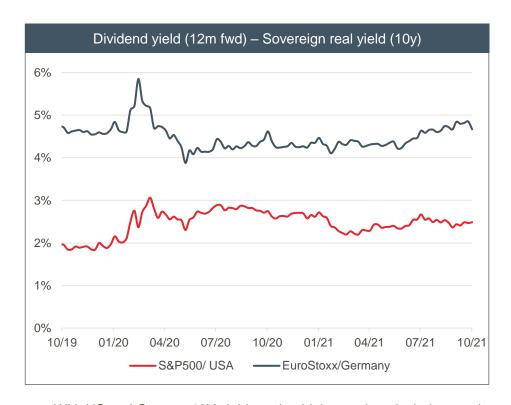
- Markets strongly rebounded in October. Led by US equity indexes, developed markets overperformed emerging ones.
- A fading JPY (-1.8% vs USD) was not enough to support Topix, which strongly underperformed (-2%, after a massive rally in September...)
- As US yields moved up a little bit more, but far less than expected inflation, real yield eventually moved lower; the longer part of the US curve also moved lower. Those two moves in the bond market provided support for growth and tech outperformance, as illustrated by Nasdaq (+7,4%) strongly overperforming the small caps of Russell2000 (+3.2%).

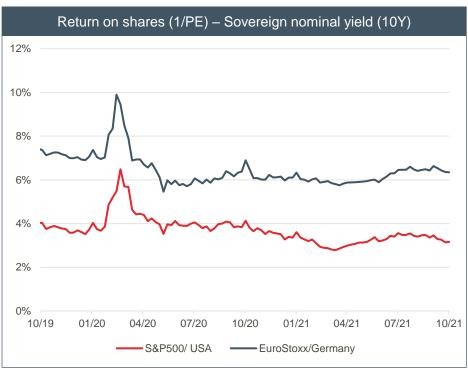
Past performances are not a reliable indicator of future performances and are not constant over time.

Risk premiums



Real yields matter...





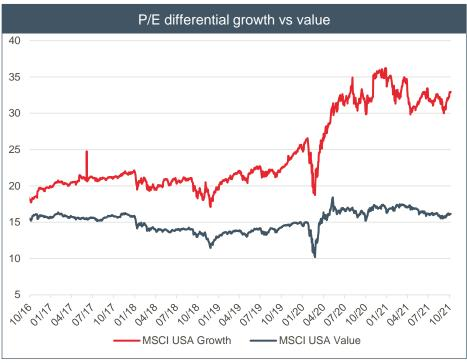
- With US and German 10Y yield moving higher and equity indexes rebounding, risk premia may appear to have shrunk.
- But with implied future inflation jumping through the roof (at one point, 10 years ahead estimates reached 2.0% for Germany, 2.7% in the US and ...4.2% in the UK) real yields are in fact stable or even lower through October, making equity still as much comparably attractive.

Equities performances – styles differential



US and Growth stocks back in the driving seat...

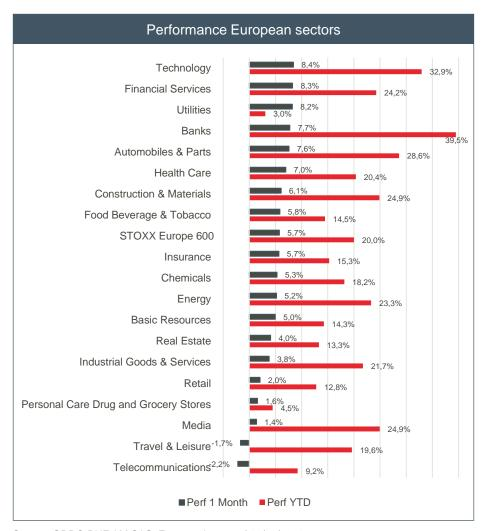


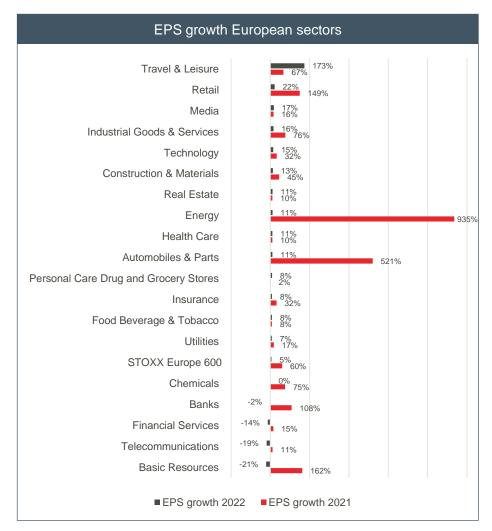


European equities - sectors



Tech and financial services perform well in October



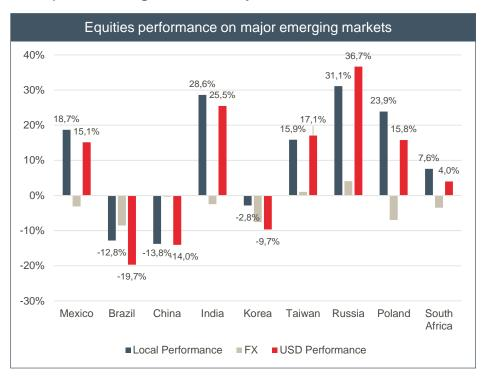


Source: ODDO BHF AM SAS, Factset, data as of 10/29/2021

Emerging markets

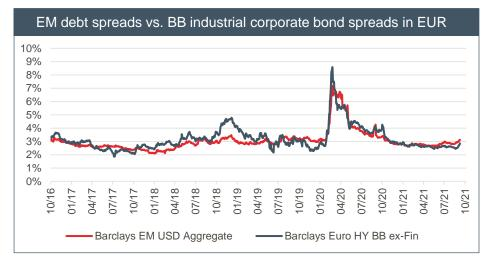


Cheap but waiting for the catalyst



- Chinese stocks seem to stabilize, both A-shares and H-Shares
- Nice rebound for Jakarta(+7%) or Johannesburg (+5%)
- Brazilian assets prices kept on falling, with Bovespa crashing -7% (in BRL, which lost -4% more vs USD)

EPS (including losses) growth and PE (local currency)					
Indices	PE 12m fwd	2020 EPS growth	2021 EPS growth	2022 EPS growth	Dividend yield
MSCI EM	13,3	-17%	63%	6%	2,8%
MSCI CHINA	14,7	-9%	12%	16%	1,9%
MSCI KOREA	10,1	5%	117%	-4%	1,9%
MSCI INDIA	25,7	-27%	92%	18%	1,2%
MSCI INDONESIA	18,3	-30%	28%	20%	2,7%
MSCI PHILIPPINES	22,1	-52%	58%	27%	1,6%
MSCI MALAYSIA	15,1	-26%	45%	5%	3,9%
MSCI RUSSIA	7,0	-60%	163%	3%	7,8%
WSE WIG INDEX	11,8	-33%	158%	-6%	2,7%
MSCI TURKEY	5,6	5%	91%	9%	7,5%
MSCI SOUTH AFRICA	10,0	-9%	82%	10%	4,6%
MSCI BRAZIL	6,5	-40%	220%	-14%	7,9%
MSCI COLOMBIA	10,2	-77%	266%	21%	3,1%
MSCI MEXICO	14,8	-50%	140%	5%	2,9%



Past performances are not a reliable indicator of future performance and are not constant over time.

Sources: Bloomberg, ODDO BHF AM SAS | Data at 10/29/2021



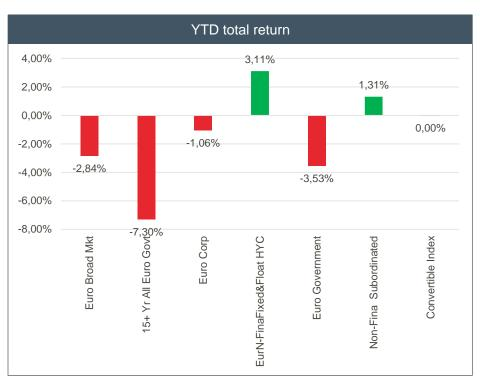
FIXED INCOME

Performance fixed income segment



Pressure remains



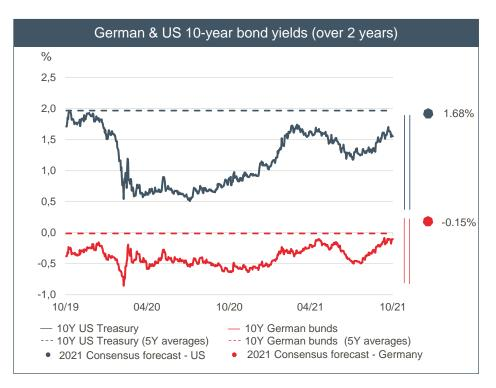


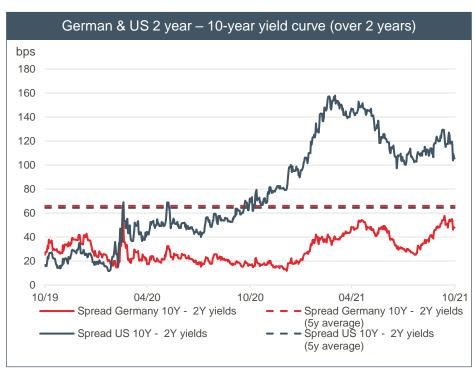
- In October, very long Government bonds had the upper hand with even positive performances.
- However, spreads in corporates and peripheral bonds widened and the short-end of yield curves came under meaningful upside pressure, resulting
 in a very poor month for most fixed income investors.

Rates



Curve gyrations – signal or just noise?





- Volatility in fixed income has increased markedly over October.
- The most dramatic move was a sharp uptick in short end yields, while 30-year plus rates even declined.
- Although, a part of that flattening was attributable to technical and positioning factors, investors are increasingly nervous about possible policy errors of central banks
- Despite the recent resteepening in November, curves are likely to flatten again when taper and hiking cycles progress.
- 10-year Bunds may be temporarily supported by the current growth dent in Europe, cautious central banks and positive year-end technicals for Government bonds.

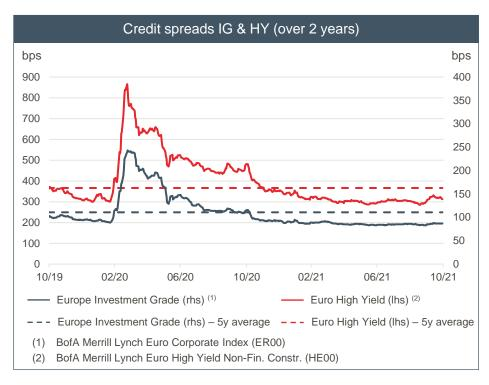
Past performance is not a reliable indicator of future performance and is not constant over time.

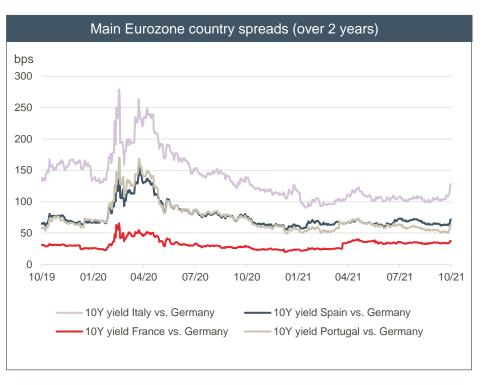
(1) Bloomberg Economic Forecast | Sources: ODDO BHF AM SAS, Bloomberg | LHS: Data as of 10/31/2021; RHS: Data as of 10/31/2021

Credit Spreads



Keep calm and carry on





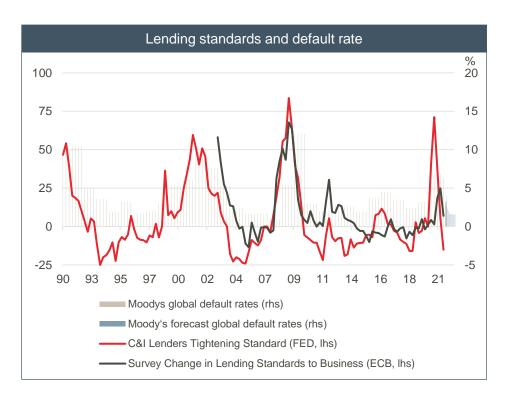
- Potential for spread tightening appears to be limited, but stronger widening also unlikely.
- APP increase with focus on corporate bonds should support spreads further.
- Strong investor demand with limited supply pressure and sound corporate balance sheets also quite positive.

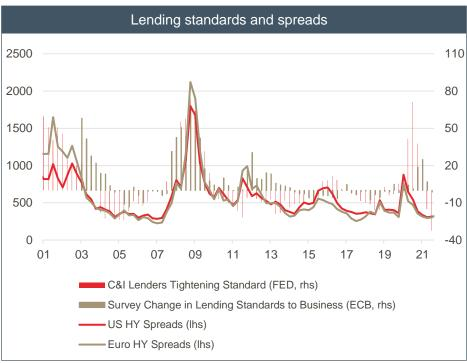
Past performance is not a reliable indicator of future performance and is not constant over time.

Financial conditions



Still accommodating





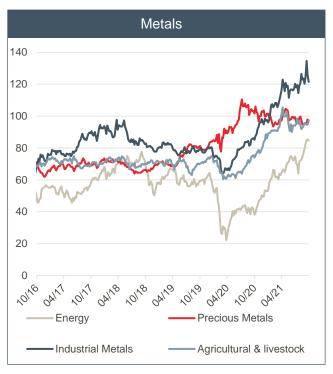


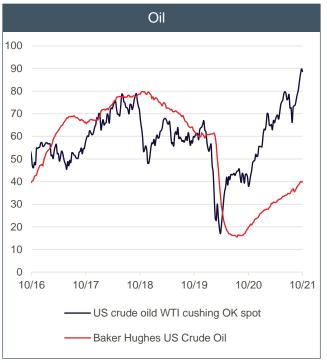
COMMODITIES & CURRENCIES

Commodities



Albeit a few months late, "peak inflation" seems to be nearing







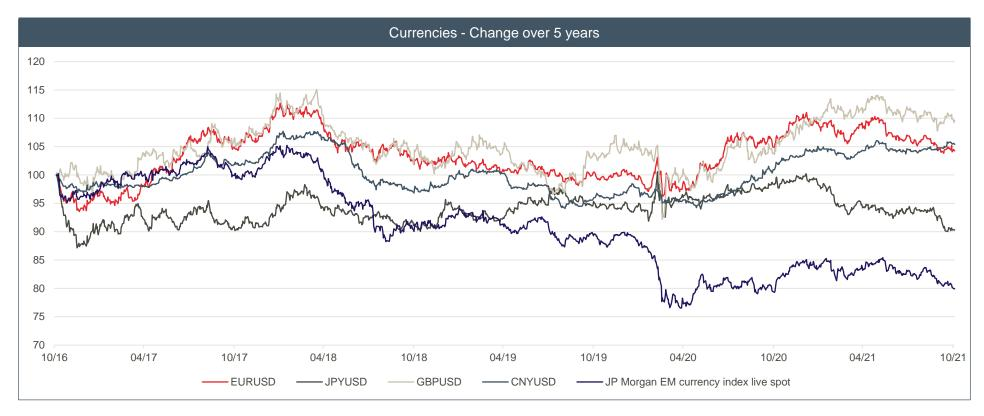
- Oil prices moved up as OPEC does not seem to increase quotas more than 400k extra b/day.
- In spite of significant spikes during the month, most industrial metals ended the month with prices quite close to the average seen since the summer.
- Freight cost indexes eventually stabilized in October.

Past performances are not a reliable indicator of future performance and are not constant over time.

Currencies



All eyes on the FED



- Incoming tapering and fears of USD scarcity kept the greenback rallying slightly more vs major peers.
- Some developed currencies, mostly commodity exposed, managed to rebound vs USD (AUD +5%, CAD +3%)

Past performances are not a reliable indicator of future performance and are not constant over time.





CURRENT CONVICTIONS

Scenarios



Our 6-month view

Central scenario:

Growth acceleration in Europe, peaking growth in the US while China slows down, still positive earnings momentum

70%

Europe

- Growth acceleration with vaccination rates outperforming the US
- Overall recovery lagging vs the United States, China, but GDP growth momentum is picking up in Europe while getting less in the US/China
- Positive corporate earnings momentum continues
- Fiscal and monetary policy will continue to support financial markets

US

- With economic sentiment, GDP growth and also inflation peaking, the management of growth normalization will be in the focus
- Corporate fundamentals strong with EPS upward revisions
- Fiscal support remains overall high, while lower household support should accelerate job creation in the next months
- Current monetary support might get less as tapering discussions started, but future rate hikes are decoupled from tapering

Assets to overweight








Strategy



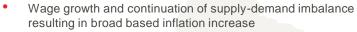
- Equities (focus on high quality cyclicals)
- Credit



Sovereigns

- Flexibility
- Hedging (options, gold,...)

Alternative scenario: Interest rate risk fueled by more persistent increase in US inflation and intensifying rate hike discussion



Central banks' view of just "transitory" inflation increase is tested by the market

Reduction of growth potential & pressure on equity valuations

Alternative scenario: Increase in protectionism from geopolitics and pandemia extension in EM



China politics and corporate debt issues with increased negative effects on global financial markets

Covid-19 surge in EM disrupting global supply chains and cooling down global economy

5%

Assets to overweight





25%

- Inflation-hedged bonds
- Alternative strategies
- Cash

Assets to underweight



- Equities
- Core Sovereigns

Assets to overweight



Assets to underweight



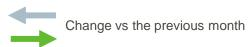
- Money Market CHF & JPY
- Volatility
- Core government bonds
- Equities
- High Yield credit

Source: ODDO BHF AM, comments as of 11/04/2021

Our current convictions for each asset class



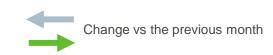
Equities	Large cap Eurozone		0	
	Mid cap Eurozone		0	
	Small cap Eurozone		0	
	UK		0	
	USA		-	
	Emerging markets		0	
	Japan		0	
Convertible bonds	Europe	0	0	
	USA		0	
Currencies	USD/€	4		
	YEN / €		0	
	GBP / €		0	
Commodities	Gold		0	
	Crude oil		0	



Our current convictions for each asset class



Government bonds	Core Europe		-1		
	Peripheral Europe		-1		
	USA	-2			
Corporate bonds	Investment grade Europe			0	
	Credit short duration				1
	High Yield Europe		-1		
	High Yield USA		-1		
	Emerging markets			0	
Money market	Developed markets			0	
Alternative assets	Private Equity				1
	Private Debt				1
	Real Estate		-1		
	Hedge Fund			0	



Glossary



How performances are calculated	Cumulative fund performance is calculated based on dividends reinvested. Annualised performance is determined on an annual, 365-day actuarial basis. A fund's performance relative to its benchmark index is expressed as arithmetic difference. Static indicators are generally calculated on a weekly tick that is taken on Fridays, or failing that, on the day prior to valuation.
Volatility	Volatility is a risk indicator measuring the level of fluctuations observed in a portfolio (or index) over a defined period. It is calculated as annualised standard deviation of absolute returns within a defined period of time.
Credit spreads (credit premiums)	The credit spread is the risk premium or the difference between the yields of corporate bonds and that of sovereign bonds with the same characteristics.
Investment grade	Investment-grade bonds are bonds issued by issuers rated between AAA to BBB- by Standard & Poor's or the equivalent.
High yield	High-yield bonds are speculative bonds rated lower than BBB- (Standard & Poor's) or the equivalent.
PE (price-earnings ratio)	A stock's price-earnings ratio is equal to the stock's price divided by the issuing company's earnings per share. It is also called the "earnings multiple". It depends mainly on three factors: the company's forecast earnings growth, the risk associated with these forecasts, and the level of interest rates.

Our latest publications



MONTHLY INVESTMENT BRIEF

October 2021 – Navigating a market in transition

July 2021 – Reflation in ambush!

June 2021 – A recovery whithout overheating

May 2021 - « Welcome to France! »

April 2021 - « Twist again »

March 2021 - The XXL Biden effect

Febrary 2021 – Destination rather than journey

MARKET VIEWS

August 23rd 2021: Bretton Woods, 50 years on: Gold, inflation and diversification

July 5th 2021 – China: stop or again?

<u>June 21st 2021 – Bitcoin: technological innovation or pure hype?</u>

May 17th 2021 - When the chips are down

May 3rd - SPACs: Opportunities and risks for investors in Europe

April 8th 2021 - Covid 19 crisis: impacts on listed real estate

March 22nd 2021 - Sugar Rush

March 9th 2021 - How should investors react to the rise of long-term rates?

February 9th 2021 – Will inflation pick up in 2021 in Europe and the United States?

INVESTMENT STRATEGIES

September 2021 - « Breathless? »

January 2021 - Re-opening

SUSTAINABLE INVESTING

Sustainable investing - ODDO BHF AM's approach

Basics of Sustainable Investing

White paper – The ecological transition: a sustainable investment opportunity

White paper – Human Capital – a factor or resilience and differentiation

ESG: the key to unlocking opportunities in Small Caps

VIDEOS

#Moments - ODDO BHF Polaris Range - ODDO BHF AM

#Moments - ODDO BHF Green Planet: the ecological transition, a sustainable investment opportunity

Contributors to this Monthly Investment Brief



Nicolas Chaput

Global CEO ODDO BHF AM

Emmanuel Chapuis, CFA

Co-head of fundamental equities ODDO BHF AM

Matthieu Barriere, CFA

Multi asset portfolio manager ODDO BHF AM SAS

Pia Froeller

Head of asset allocation products ODDO BHF AM GmbH

Matthias Lackmann

Asset Manager Corporate Credit IG ODDO BHF AM GmbH

Laurent Denize

Global CIO ODDO BHF AM

Maxime Dupuis, CFA

Global Head of Marketing & Products ODDO BHF AM

Bjoern Bender, CFA

Head of fixed income products ODDO BHF AM GmbH

Romain Gaugry

Fund manager – asset allocation ODDO BHF AM SAS

Gunther Westen

Global Head of Asset Allocation ODDO BHF AM

Eugénie Leclerc

Marketing & Strategy ODDO BHF AM SAS

Jérémy Tribaudeau, CFA

Head of Equity Products ODDO BHF AM SAS

Pierre Mathis

Product manager asset allocation ODDO BHF AM SAS

About ODDO BHF



ODDO BHF AM is the asset management division of the ODDO BHF Group. It is the common brand of four legally separate asset management companies: ODDO BHF AM SAS (France), ODDO BHF PRIVATE EQUITY (France), ODDO BHF AM GmbH (Germany) and ODDO BHF AM Lux (Luxembourg).

This document has been drawn up by ODDO BHF ASSET MANAGEMENT SAS. for market communication. Its communication to any investor is the exclusive responsibility of each distributor or advisor.

Potential investors should consult an investment advisor before subscribing to the fund. The investor is informed that the fund presents a risk of capital loss, but also many risks linked to the financial instruments/strategies in the portfolio. In case of subscription, investors must consult the Key Investor Information Document (KIID) and the fund's prospectus in order to acquaint themselves with the detailed nature of any risks incurred. The value of the investment may vary both upwards and downwards and may not be returned in full. The investment must be made in accordance with investors' investment objectives, their investment horizon and their capacity to deal with the risk arising from the transaction. ODDO BHF ASSET MANAGEMENT SAS cannot be held responsible for any direct or indirect damages resulting from the use of this document or the information contained in it. This information is provided for indicative purposes and may be modified at any moment without prior notice.

Any opinions presented in this document result from our market forecasts on the publication date. They are subject to change according to market conditions and ODDO BHF ASSET MANAGEMENT SAS shall not in any case be held contractually liable for them. The net asset values presented in this document are provided for indicative purposes only. Only the net asset value marked on the transaction statement and the securities account statement is authoritative. Subscriptions and redemptions of mutual funds are processed at an unknown asset value.

The KIID and prospectus are available free of charge from ODDO BHF ASSET MANAGEMENT SAS or at am.oddo-bhf.com as well as from authorised distributors. The annual and interim reports are available free of charge from ODDO BHF ASSET MANAGEMENT SAS or on its internet site am.oddo-bhf.com

ODDO BHF Asset Management SAS (France)

A portfolio management firm certified by the French Financial Markets Authority (AMF) under n°GP 99011. Established in the form of a simplified joint-stock company with authorised capital of €9,500,000. Entered into the Paris Register of Trade and Companies under number 340 902 857.

12. boulevard de la Madeleine - 75440 Paris Cedex 09, France - Tel.: 33 (0)1 44 51 85 00